# Science in Sanskrit Scriptures

Professor Dr Yash P Gupta, FRCS, FRCEM Consultant Plastics & Trauma Surgeon (R) Alumnus Harvard Leadership Program Wall of Honour, Royal Society of Medicine, London

# Introduction *Harvard 2012*



### Braham Samhita

#### • यच्चक्षुरेष सविता सकलग्रहाणां राजा समस्तस्रम् तिरशेषतेजाः । यस्याज्ञया भ्रमति सम्भृतकालचक्रो गोविन्दमादिपुरुषं तमहं भजामि ॥ ५२ ॥

 The sun like a divine in the sky, along with all the planets, full of infinite effulgence, I adore the primeval Lord Govinda in pursuance of whose order, the sun performs his journey mounting the wheel of time.

### Brahma Samhita

- यः कारणार्णवजले भजति स्म योग--निद्रामनन्तजगदण्डसरोमकृपः । आधारशक्तिमवलम्ब्य परा स्वम्तिं गोविन्दमादिपुरुष तमह भजामि ॥ ४७ ॥
- I adore the primeval Lord Govinda who assuming His own great subjective form, who bears the name of Sesa, replete with the all-accommodating potency, and reposing in the Causal Ocean <u>with the millions of</u> <u>Galaxies pouring out of the pores of His hair</u>, enjoys creative sleep [yoga-nidrā].

## Science in Sanskrit Scriptures

- Creation and Recycling of the Universe
- Atoms and Atomic time
- Mathematics and Concept of Zero
- Divine Weapons Brahmastra
- Vimanas Aircrafts and Spaceships
- Medicine and surgery
- Kaliyuga

## The Sanskrit Scriptures

- Bhagvata Gita (Bg) has 18 chapters. So Shloka Bg 9.7 would be shloka 7 from chapter 9
- Bhagvatam Purana (Sb) has 12 Cantos. Each canto has many Chapters and each chapter has many shlokas. So Sb 1.1.1 would be Canto1, Chapter1, Shloka1.
- Braham Samhita (BS) has chapters and shlokas. So BS 5.47 would be shloka 47 of Chapter 5
- Isha Upanishad has only shlokas. Iso Invocation and Iso 1 etc.
- Sushruta Samhita has divisions, chapters and Shlokas.



Cyclic Conception – applicable to perpetuation of Universe and also Zero

- Isha Invocation
- ॐ पूर्णमदः पूर्णमिदम् पूर्णात् पूर्णमुदच्यते | पूर्णस्य पूर्णमादाय पूर्णमेवावशिष्यत
- That is complete, this is complete. Complete arises from Complete. Complete taken out of complete, Complete remains!

# Missile fired very recently – neutralised in the sky by another missile..!!




When the rays of the two brahmāstras combined, a great circle of fire, like the disc of the sun, covered all outer space and the whole firmament of planets.

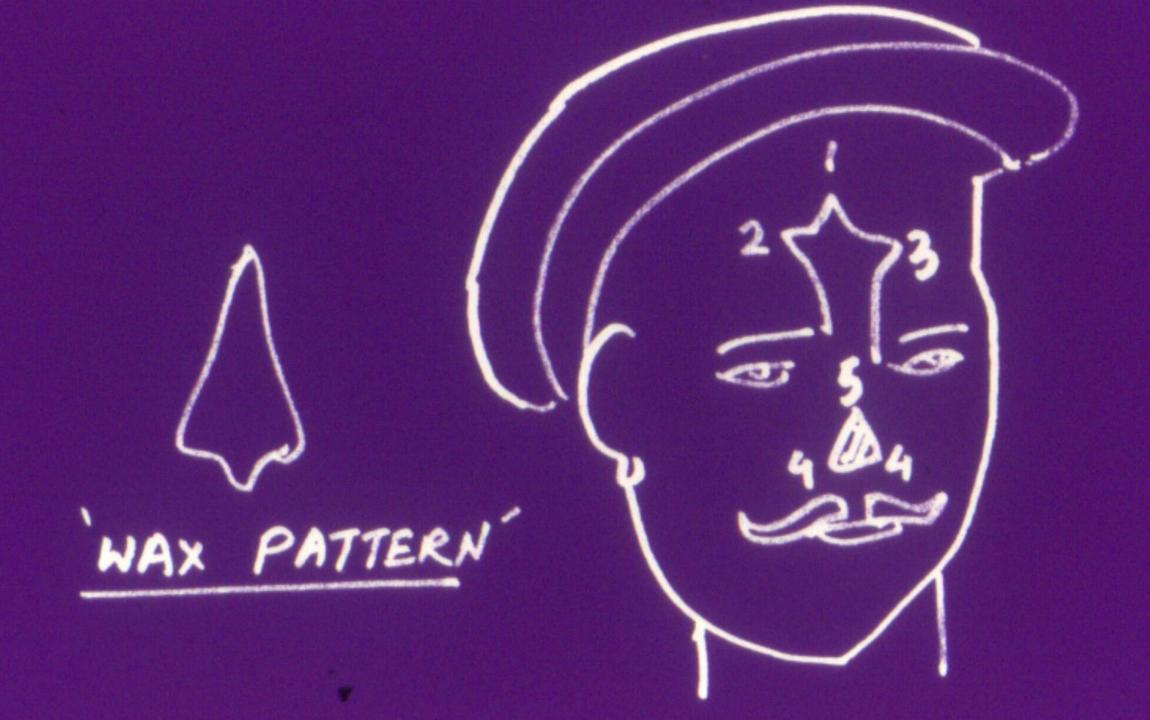
# **Department of Plastic Surgery**



# OXFORD



WASSER . I that water of the Obser of Western denors . We are a half of Acres west the Prophal of sugar in the West of 1993



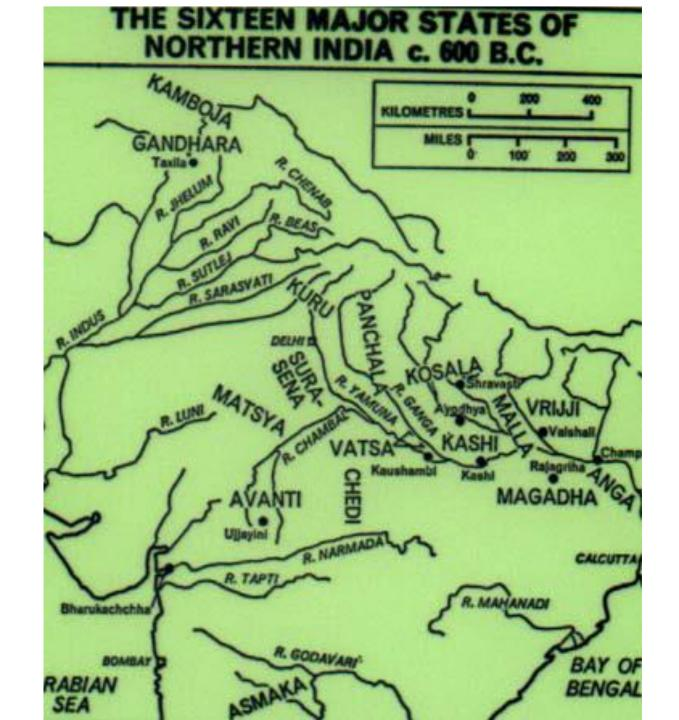
Origin and Propagation of Rhinoplasty

Mr. Y.P.Gupta, F.R.C.S. Mr. T.J.S.Patterson, FRCS

# BC 500 SUSRATA

Sushruta (500 B.C.) described the earliest known work on plastic surgery in the Sushruta Samhita. The book has 186 chapters written in Sanskrit language and chapter 16 deals with some fundamental plastic surgical techniques.

The book has been translated in Arabic (Kitab-e-Susrud, around 800 A.D.), in Latin (by Hessler, 1844-55), in German (by Vellurs), in English (by Bhishgratna, 1907; by Singhal et al., 1984).





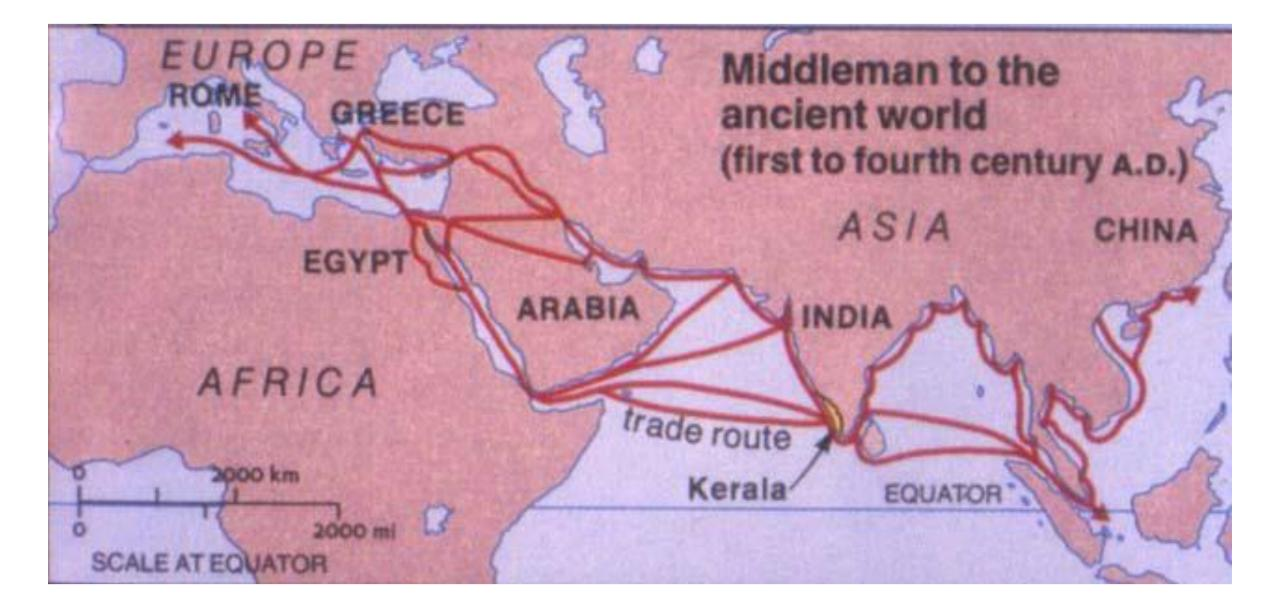
#### THE SUSHRUTA SMAHITA


Ayurveda literally means Science of life and the aim was to 'treat the disease and to preserve the health of the healthy'.

It has been divided in 8 subgroups.

- Surgery
  Medicine.
  Ophthalmology
  ENT
  Obstetrics
  Psychiatry
- 7. Paediatrics

8. Toxicology



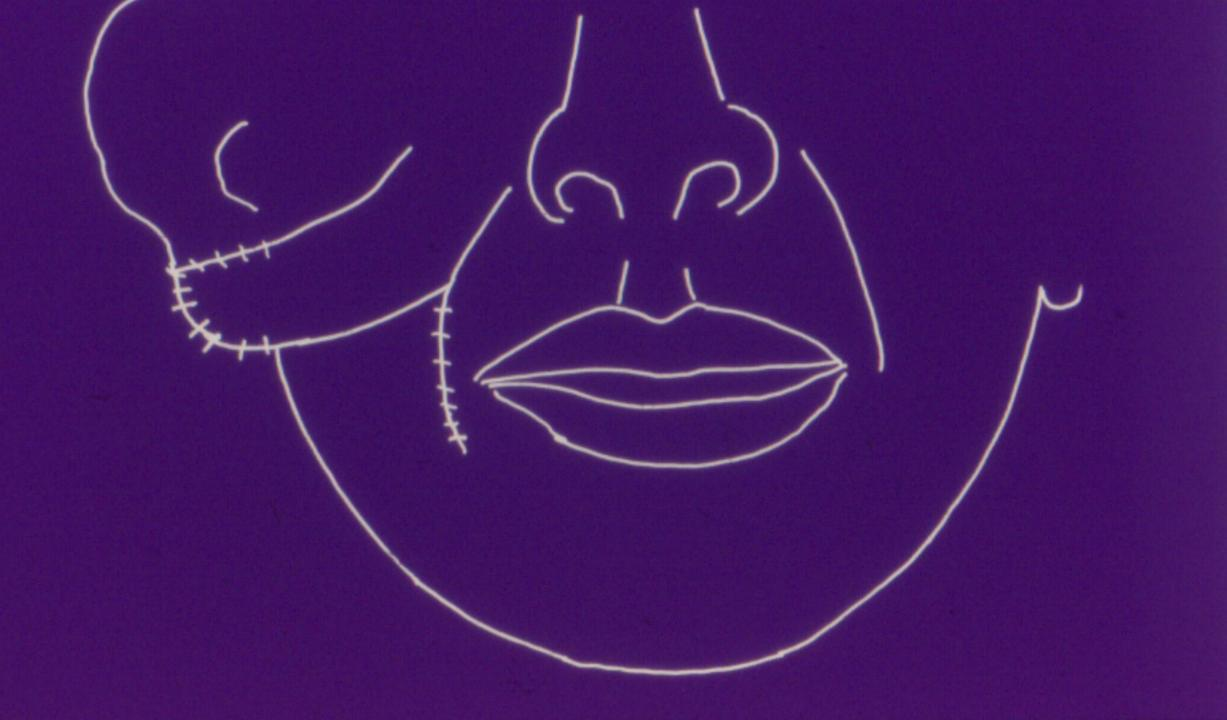


#### AYURVEDA = SCIENCE OF LIFE

"... To cure those who are afflicted with the disease and to maintain the health of the healthy..." Chapter 16 of Sutra-sthana Sushruta Samhita specifically describes the *'reconstruction of lost ear lobe* using a Piece of skin which is attached to the cheek and is alive by continuation ' This is the first ever description of a flap in the world literature! He also describes the cheek (nasolabial) flap to reconstruct defects

of nose and cleft lip.

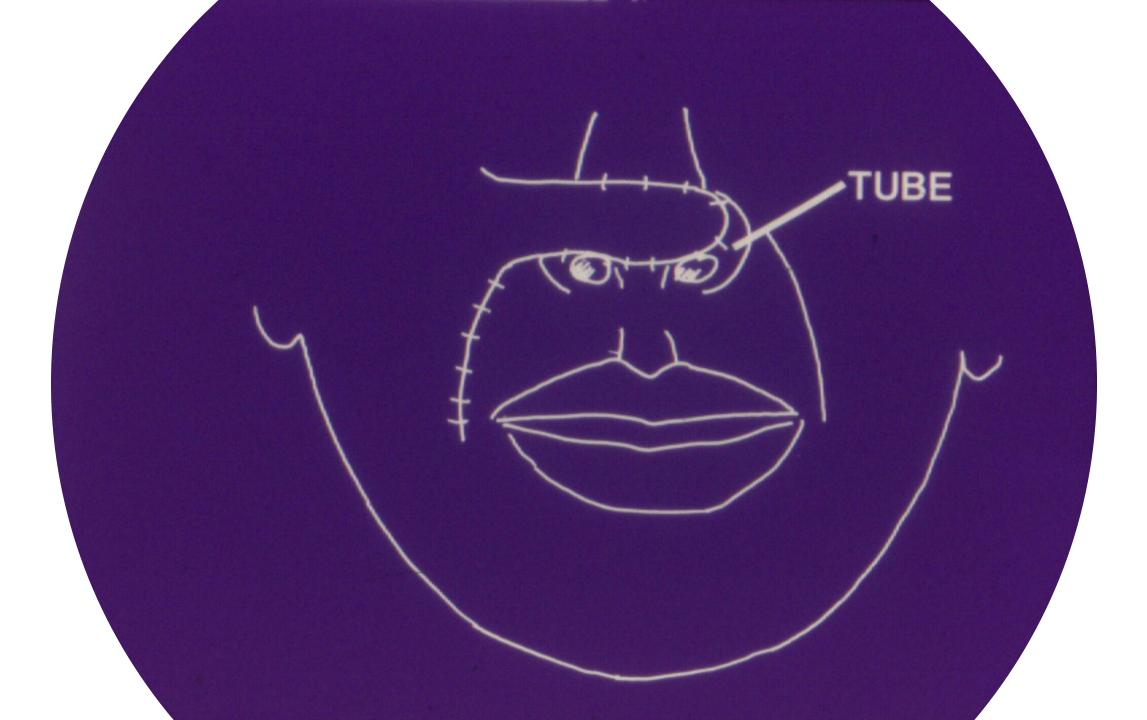
ROTATION OF PEDICLED SKIN FLAP 14. गण्डादुत्पाट्य मांसेन सानुबन्धेन जीवता ॥ कर्णपालीमपालेस्तु कुर्यान्निलिख्य शास्त्रवित् ॥ १४ ॥ In the absence of the ear lobule, the expert (plastic surgeon) should elevate a living flap from the cheek2, connected at its base and should reconstruct the ear lobule after scraping<sup>3</sup>.



RHINOPLASTY 27.20/1-32. 27.20/1. Introduction विश्लेषितायास्त्वथ नासिकाया वक्ष्यामि सन्धानविधि यथावत् । Now I would describe the proper method of rhinoplasty when the nose has been cut off. 27.20/2,28. THE PEDICLE FLAP FROM THE CHEEK नासाप्रमाणं पृथिवीरुहाणां पत्रं गीडीत्वा त्ववलम्बि तस्य ॥ २७ ॥ तेन प्रमाणेन हि गण्डपार्वादुत्कृत्य बद्धं त्वथ नासिकाग्रम्। विलिख्य चाशु प्रतिसंदधीत तत् साधुबन्धैभिषगप्रमत्तः ॥ २८ ॥



Taking a tree leaf of the size of the nose and placing it (on the cheek), a flap should be raised of the same size from the side of the cheek maintaining its continuity; it should then be approximated to the front part of the nose after (making the nose raw) and then the vigilant surgeon should quickly suture the same by the correct technique.



#### 29,30. POST-OPERATIVE CARE

सुसंहितं सम्यगतो यथावत्राडीद्वयेनाभिसमीक्ष्य वद्ध्वा । प्रोन्नम्य चैनामवचूर्णयत्तु पतङ्गयव्टीमघुकाञ्जनैश्च ॥ २९ ॥ संछोद्य सम्यक् पिचुना सितेन तैलेन सिञ्चेदसकृत्तिलानाम् । घृतं च पाय्यः स नरः सुजीर्जे स्निग्धो विरेच्यः स यथोपदेशम् ॥ ३० ॥


Having examined the nose which has been properly sutured and correctly shaped, the same should be fixed by two tubes and elevated. Then, the powder of red sandal wood, *madbūka* and *rasāñjana* should be sprinkled on the nose after elevating it.

It should be dressed properly with white cotton and should be soaked repeatedly with sesamum oil; *ghrta* should be administered to the patient after the previous meal has been properly digested and a purgative should be prescribed as instructed.

#### FINAL APPEARANCE 31. रूढं च सन्धानमुपागतं स्यात्तदर्धशेषं तु पुर्नानकन्तेत् । हीनां पुनर्वर्धयितुं यतेत समां च कुर्यादतिवृद्धमांसाम् ॥ ३१ ॥ When the graft has properly taken up, base of the same should be snapped. The short graft should be elongated and the long graft should be made uniform.



Sushruta describes the instruments in chapters 7-9 of the Sushruta Samhita. He makes detailed observation on the metal used for instruments, their shape according to usage. In verse 14 of Chapter 8, he says: 'when the blade of the knife has been made so sharp that it can slice the hair into two, the different parts of the instrument have been fixed properly, the adjustments regarding the measurements have been done correctly and the instrument has been held in the proper way only then it should be used in surgical operations'.





3.Ara shastra.




5 Dantashanku shastra.




7. Karapatra shastra.






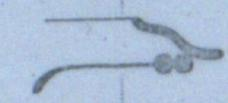



2 Atimukha shastra



4. Badisha shastra ,

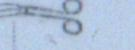







6. Eshani shastra.







and a state of the second

\* 9. Kritharika shastra.


proversion in the second

Il Mandalugra shastra.

A DOWNER WITH

commune.


13. Nakha shastra.



10 Kushapatra shastra

THE REAL

12. Mudrika shastra.



14. Shararimukha shastra

Stand N.C.


16. Trikurchaka shastra.

Contrando

17. Utpalapatra shaatra

Carter of the second 

18 Vetaspatra shastra.



1 Auguli yautra

3. Ashmaryaharna yantra



S. Bhringamukha yantra.


- LVIIII Cen 7. Garbhashanku yantra



9. Kakamukha yeatta.



fi Muchoti yantre.



2. Arsho yantra.




4. Basti yantra.

6. Darvyakritishaleka

8 Jalodar yantra



10. Kaukemukha yantra.



S. C. S. S. S.

15. Shamipatra yantra



17. Shatapunke mukhe




19 Shvanamukha yantra.


21. Snuhi yantra.



23 Tarakshutoukha

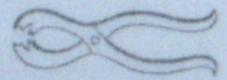


25 Vrinsprakshalsen yantra



Environment

16. Shalaka yautra.



18. Suhamakha yantra




20. Shanku yantea.

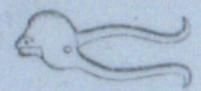


-----

22. Tala yantra.



24. Vrikamukha yantra.

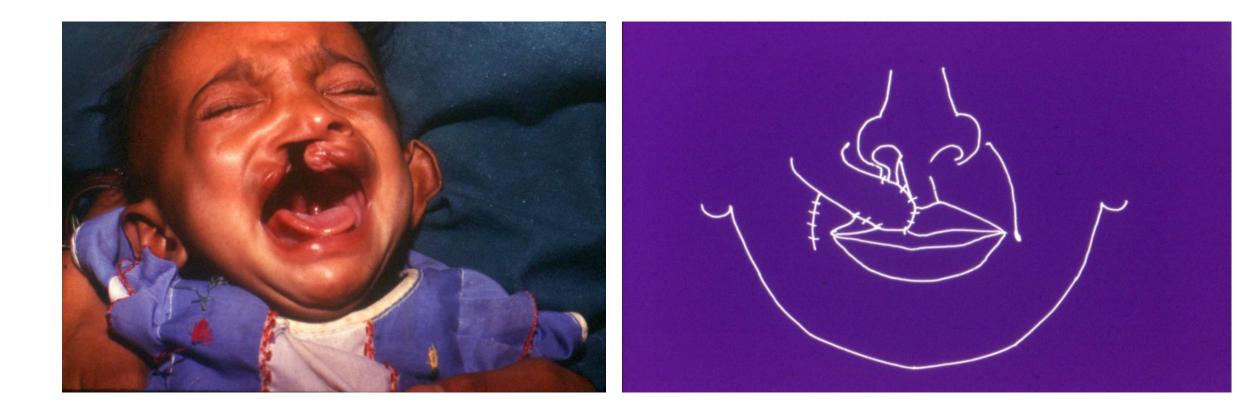


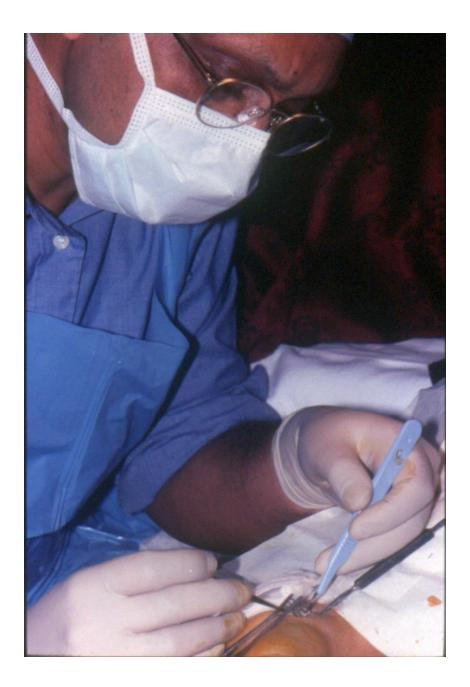
26. Vyaghramukha yantra.

6

32. **CLEFT-LIP SURGERY** नाडीयोगं विनौष्ठस्य नासासन्धानवद्विधिम्। य एवमेव जानीयात् स राज्ञः कर्तुमईति ॥ ३२ ॥ Plastic surgery of the harelip should be done similar to that of rhinoplasty but without the use of two tubes. Only he who knows these (techniques) is entitled to be the royal physician. इति सुश्रुतसंहितायां सूत्रस्थाने कर्णव्यधवन्धविधिर्नाम षोडशोऽध्यायः ॥ १६॥ Thus ends the sixteenth chapter entitled 'The Techniques of Ear Puncture and Plastic Surgery' of Sūtra-sthāna of Suśruta Samhitā.

# Cleft lip Surgery by Sushruta







Nice to have recognition...!!

Awarded World Leader of Plastic Surgery

Wall of Honour, The Royal Society of Medicine, London

Visiting International Professor

Alumnus Harvard Leadership Program



# Thank You!

